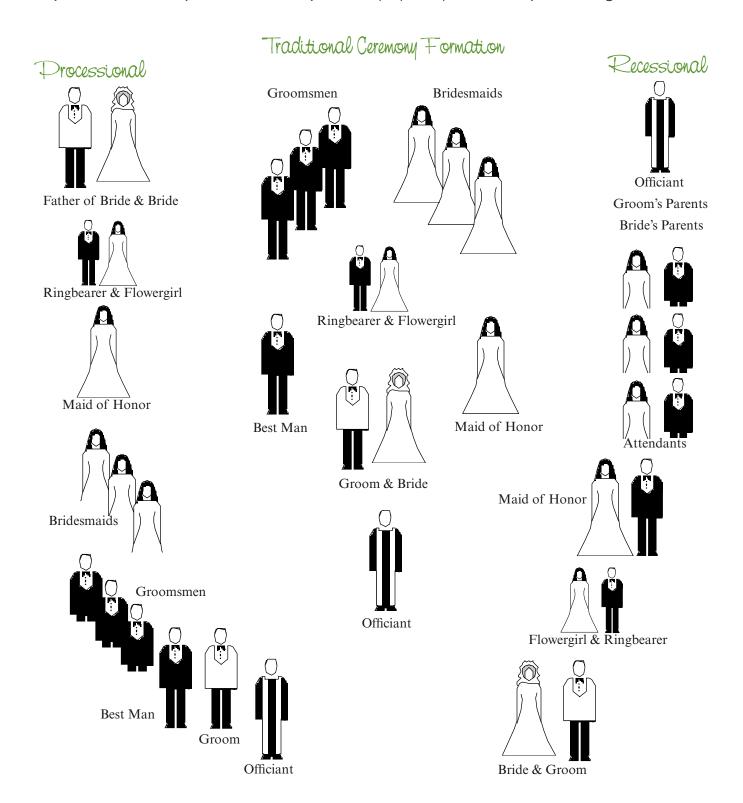
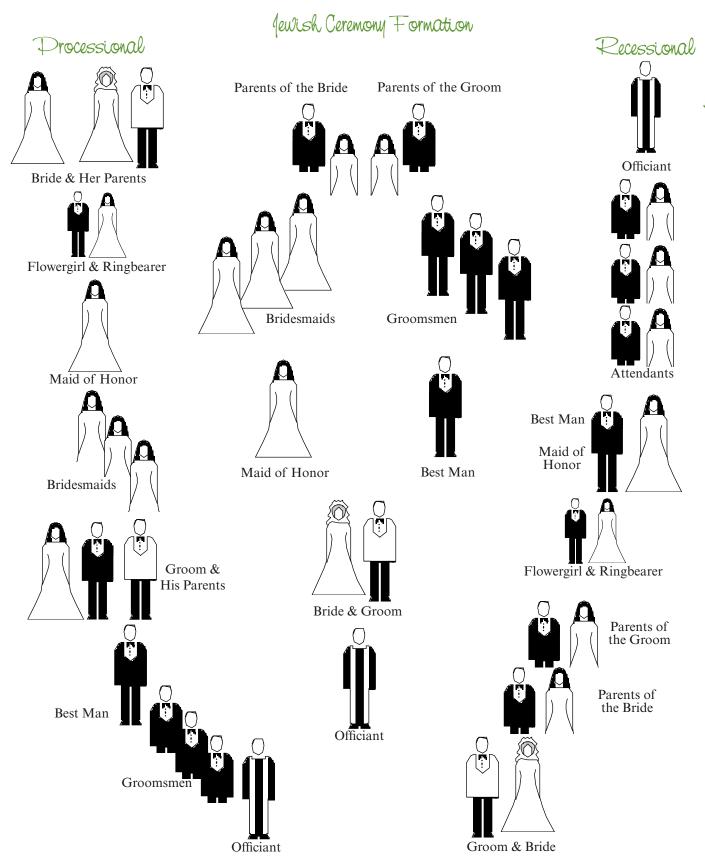
Ceremony Formations

Ceremony formations will vary greatly depending upon your religion, the formality of your wedding, and other necessary considerations. Shown below is a sample, which illustrates a basic formation and a sample processional and recessional order. Although formations are slightly confusing, your officiant will always be able to advise you on the proper requirements for your wedding.



Ceremony Formations

Ceremony Formations




Zeceiling Line Formations

he receiving line may occur immediately after the ceremony in the back of the church, or weather permitting, outside. You may choose to have it at the reception site. This is a time for all of your guests to express their congratulations and best wishes to you, as well as meeting your parents and friends.

Traditionally the reception host (the bride's mother) leads the reception line. Usually, the male attendants and child participants do not stand in the line. Each person should introduce themselves, and the person next to them in line if needed.

Following are some examples. You can use one of these, or do whatever best suits your situation.



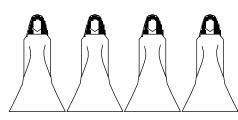




Bride's Mother Groom's Mother, Father



Bride & Groom



Best Man

Bride's Mother, Groom's Father- Groom's Mother, Bride's Father

Bride & Groom Honor Attendant

Honor Attendant

Bridesmaids







Bride's Mother, Father

Bride & Groom

Groom's Mother